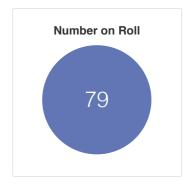
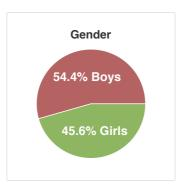
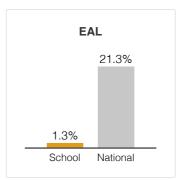
## **Pillowell Primary School**

## **Demographics** 2020-2021

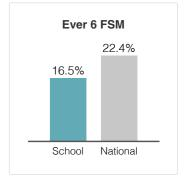




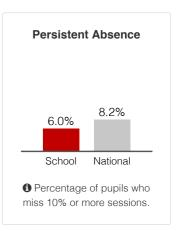








			School	Nationa
		Overall absence rate	3.5%	4.0%
3.5% School	4.0%	- Authorised absence rate	3.2%	2.9%
	National	- Unauthorised absence rate	0.3%	1.1%



Year Groups										
Year Group	Pupils	Boys	Girls	EAL	Summer Born	Ever 6 FSM	SEN Support	EHC Plan	Absence Rate	
Reception	12	6	6	0	3	0	0	0	0.7%	
Year 1	8	5	3	0	5	1	1	0	4.5%	
Year 2	10	4	6	0	6	1	2	0	7.1%	
Year 3	13	8	5	1	3	0	1	0	2.9%	
Year 4	10	7	3	0	6	4	5	0	3.6%	
Year 5	15	7	8	0	6	2	2	3	3.0%	
Year 6	11	6	5	0	5	5	4	0		